Encore

Encere 20

Take Your Coffee Experience to the Next Level With Cafection's New 29'' Bean to Cup Solution!



*Images may vary from the actual product.

It's All About Taste

At Cafection, we strive to deliver nothing less than **a perfect cup of coffee**, anywhere, at anytime. That is why every day, we work to build the greatest coffee experience, starting with fresh beans perfectly ground using the highest quality burr grinder and brewed through a French press design. Our machines' customizable beverage options help you create the best taste possible!

- Adjustable gram throw guaranteeing a constant taste profile.
- On-screen beverage settings to let the customer order his perfect drink.
- Choice of close to a hundred sizes and strengths recipe combinations.



... and much more!

Low-Carbon Lifestyle

Be One of Those Making a Greener Planet with Cafection.

Only Compostable Wastes

- No plastic cups in the landfill.
- 100% compostable organic coffee waste.
- Biodegradable filter paper.

Reducing Greenhouse Gas Emission

- Remote monitoring & management using Sophia – Global Management System.
- Maintenance notifications to reduce service visits and be PROACTIVE.
- Save time and money while making a difference at a larger scale by reducing your environmental footprint.

Other Sustainable Advantages Offered by Cafection Energy Saving Mode*:

- Brewers are asleep around 74% of their lifetime, mostly on weekends, holidays and at night**.
- Set sleeping periods to reduce energy use.
- Machines can be woken up at anytime. Water is kept at the ideal temperature to minimize heating time and to guarantee safety.
- Increase significantly the lifetime of all components in contact with water.

Sophia

Global Management System



Connectivity

Peace of Mind, Remotely

Now Connected via a Cellular Modem Private and secure network Faster connection Automatic updates pushed remotely*

Easy Cellular-Connected Management Remote maintenance notifications* Online ordering process*

Exclusive Software Features Energy saving schedules & screen saver* Push videos to the screen* Preprogramed rinse and valves self-cleaning features

What Is Sophia — Global Management System? Sophia is a web-based application for easy management and monitoring of your different assets. Its new features help you reduce service calls and offer excellence, cup after cup. The new 3.0+ software is compliant with



The Machine

Features & Innovations



Elegant and Efficient Design

- 29" height
- 18.5" touchscreen
- Fits a 7.75" mug
- Lighter aluminum case
- 4" adjustable legs for easy clean-up under the brewer

Quieter

- Smoother grinding process (high quality grinder)
- Noise reducing inside panel

Easy to Fill

- 8 lbs capacity bean hopper mounted on a rail system
- Choice of 3 soluble powder: hot chocolate, French vanilla and milk
- Lockable products compartment for your safety

Customization Options

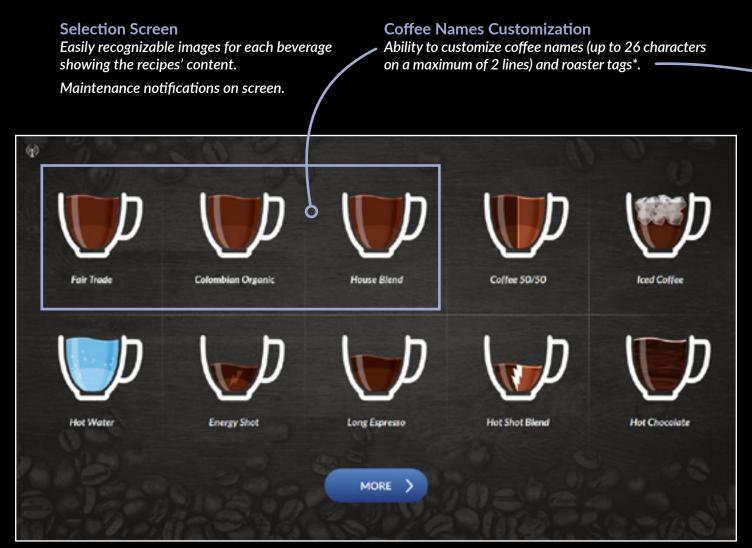
- Display promo videos during the brew time*
- Add your logo and short text to the right part of the screen saver*
- Upload the logo of your favorite roasters to display on the beverage settings screen* and set the recipes to meet the high quality taste profile

Easy to Install

• Everything in a single box: unpack, plug and enjoy!

Intuitive User Interface

In Colors That Match Your Brand



Beverage Settings Screen

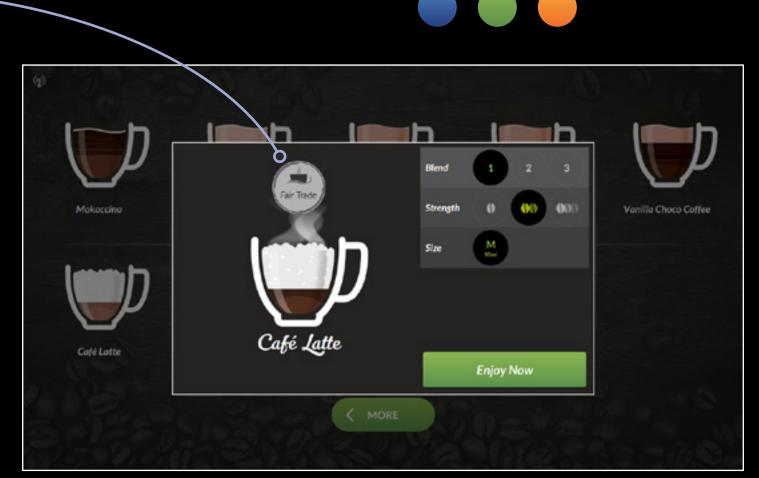
Simple selection screen to customize your perfect beverage.

Add milk (up to 2), modify strength: watch the regular coffee image displayed change.

State of the Art Technology

Enhanced user experience through an intuitive and improved touchscreen technology.

Customizable screen in 3 colors (blue by default) to match your brand image.



Reliable Technology

20 Years of Expertise in Coffee Machines Manufacturing

- Founded in 1996.
- Largest bean to cup coffee machine manufacturer in North America.
- More than 2 billion cups of coffee served over the years.



Cafection's Brew System

- Patented reverse French press technology.
- Professional burr grinder for the perfect coffee, one cup at a time.
- Freshly brewed cup of perfect coffee, every time!

Cafection's Innovations & Exclusive Options

- Brewers connected through a private cellular network and remotely manageable.
- ADA compliant coffee machines.
- Larger brew group delivering a 24 oz cup of coffee in a single brew cycle (available on the Encore Venti).

Improved Soluble Whipping System

- High-speed whipping disk for an optimal mixing of soluble drinks.
- Thicker foam for a perfect milk on top of your gourmet coffee.
- Barista quality froth.

Options & Accessories

Equip Your Machine

Accessories

- Cup & condiment dispenser
- Assembled wood base cabinet
- Chute kit (for counter or cabinet waste bin)

Connectivity

High gain antenna

Coming Soon in 2017

Integrated Option

- Printer
- Adapted touchpad
 An adapted keyboard to help
 people who are not able to reach
 the interface or are not comfortable
 using it to order coffee. Also
 compliant with the Americans with
 Disabilities Act (ADA).

Vending Options

- Coin mechanism & coin kit
- Bill acceptor & bill box
- Credit card reader



Customization

Screen Saver Interface



Default screen saver videos show each beverage available in the brewer, one at a time. The recipe's name, along with a short description of the beverage, is displayed at the bottom of the screen.

Accent color matches the selected software theme (blue by default).



Video Branding

Harvested with care

Brewing Time Video Branding

Take advantage of the 1-minute brewing time to display videos to your customers. Promote your company services and products or send internal communications.

Screen Saver Video Branding

Draw the customer's attention by displaying your own personalised videos in Screen Saver mode.

These 30-second videos will stimulate your customer's interest in your different products and services and will lead them directly to the coffee machine.

Videos can be pushed remotely using Sophia — Global Management System (Optimum license required).

Try It Today!

Technical Specifications

Encore 29 - Made in Canada

Description

Fresh bean to cup coffee machine 3 bean hopper (4.2 lbs, 3.4 lbs, 2.0 lbs) 3 soluble canisters (1.2 lbs, 3.7 lbs, 2.4 lbs) 3 cup sizes 3 brew strengths 18.5" HD touch screen 3G cellular modem included Maintenance LED lights 1,600 coffee capacity filter paper rolls

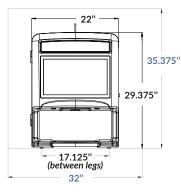
Customizable Options

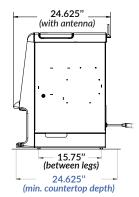
Brew time and screen saver videos* Roasters and OCS logos on screen* Cup sizes & brew strengths Recipes settings & gram throw Beverages name & coffee tags Beverages description for screen saver* Color theme of the interface

Beverages Selection

- Coffee (3 choices) Coffee 50/50 Iced Coffee** Hot Water Long Espresso Energy Shot Hot Shot Blend Café Latte Cappuccino
- Hot Chocolate Mokaccino Choco Latte French Vanilla Vanilla Coffee Vanilla Choco Vanilla Choco Coffee Vanilla Choco Latte

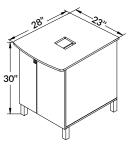
Dimensions & Minimum Space Requirements





Requirements

Electricity: 120 VAC, 12 A, 60 Hz Water services: plumbed or bottled Water tank capacity: 0.74 gal Weight: 95 lbs



Assembled Wood Cabinet



*Sophia license required. **Ice machine required.



2355, avenue Dalton, Québec (Québec) G1P 3S3 Canada T: **800-561-6162** F: 800-463-2739 WWW.**Cafection.**COM



Printed in Canada / Encore 29 / 08-2017 / FEU2700A